# Semiconductor WEEK:

## June 24, 2022

### An overview of results and conclusions from recent reports at TechInsights

#### Chip Market Research Services

#### It's cooling off but orders are still humming along

- Order activity for semiconductor equipment fell nearly three points in the third week of June, slipping below the 100-degree mark for the first time this year
- Capacity Utilization Rates

#### Semiconductor Analytics

#### Last Week in the Semiconductor Market:

Semiconductor sales growth slipped last week, down 4% W/W. The IC weather cooled 7°F. Zooming in on semiconductor growth this week, the 13-wk MA is slowing across all segments with the predicted cooling in chip demand from capacity expansion and macro issues. TechInsights' IC Supply/Demand indices loosened for the week to Balanced. Foundry went to Loose, More Moore to Saturated, while More than Moore and OSAT moved to Balanced. IDM and Analog & Power remained Balanced, NAND stayed Tight, and Auto ICs are still in Shortage. Chip demand – cooled by inflation and monetary tightening – and capacity expansion are working to ease the shortage. Electronics' Retail Prices are turning down.

#### Customer Satisfaction Survey

White Paper: Technoprobe 5<sup>th</sup> Year as #1 Probe Card Supplier

#### Chip History Center

**ASML - PAS 2000 Wafer Stepper:** Virtually everyone seemed to be entering the semiconductor capital equipment business in the early eighties.

#### The Chip Insider

**Strategy and Tactics:** Chiplets a new design methodology? Becoming Great: Tom Tsuneishi. Lowering blame game probability. **Semiconductor Manufacturing Markets:** Foundry & IDM Capital Expenditures

#### **Semiconductor Stocks**

- Three of TechInsights' Semiconductor Stock Indices increased this week along with the market. Electronic Materials Index hit a new yearly low.
- Semiconductor Stock Index eked out a gain.
- Semiconductor Equipment Stock Index was led up by FormFactor.
- EDA Stock Index was led up Ansys and Cadence.
- Electronics Materials Stock Index decreased.
- Hottest Stocks: FormFactor, Ansys, Cadence, Teradyne, ASML, and Onto Innovation.



# 5<sup>th</sup> Year as #1 Probe Card Supplier

TechInsights Customer Satisfaction Survey 2022







Click for White Paper



## Technoprobe awarded RANKED 1<sup>st</sup> Supplier in Test Subsystems

- Technoprobe, a world leader in advanced probing solutions, awarded RANKED 1<sup>st</sup> Test Subsystems Suppliers for a fifth year
- Customers award Technoprobe with 5 Stars
  - improves score to a 9.52
- Technoprobe is devoted to innovation and the constant growth of its technological expertise
  - with 2,300 employees worldwide and three research centers

| SUBSYSTEMS - TEST                                   | Rating | TechInsights<br>Stars |  |  |  |  |  |  |  |
|---|--------|-----------------------|--|--|--|--|--|--|--|
| TECHNOPROBE   | 9.52   | ☆☆☆☆☆                 |  |  |  |  |  |  |  |
| FormFactor  | 9.29   | ☆☆☆☆☆                 |  |  |  |  |  |  |  |
| Nidec SV TCL  | 9.16   | ☆☆☆☆☆                 |  |  |  |  |  |  |  |
| Japan Electronic Materials                          | 7.72   | ☆☆☆☆                  |  |  |  |  |  |  |  |
| Copyright © 2022 TechInsights. All rights reserved. |        |                       |  |  |  |  |  |  |  |

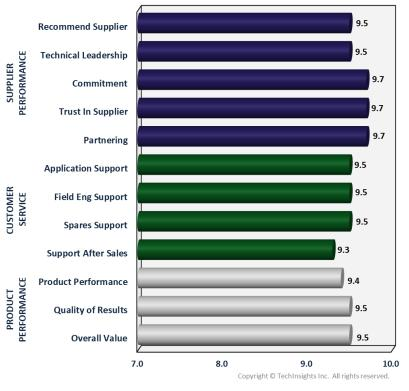
Click for White Paper



# **How Customers Perceive Technoprobe**

- Receives highest score of all THE BEST Test
  Subsystem Suppliers in all 12 categories
- Improves ratings in 5 categories
  - commitment and trust in supplier up 20 basis points
  - recommend supplier, partnering, and overall value up 10 basis points
- Highest scores\*
  - Commitment
  - Trust In Supplier
  - Partnering
  - Recommend Supplier
  - Technical Leadership
  - Application Support
  - Field Engineering Support
  - Spares Support
  - Quality of Results
  - Overall Value

\*Listed in order of score, highest to lowest





Click for White Paper

# The Chip Insider®'s Graphics File







This issue contains the latest forecast.

Contact us to access more details

It's cooling off but orders are still humming along

- Order activity for semiconductor equipment fell nearly three points in the third week of June, slipping below the 100-degree mark for the first time this year
- The recent declines are bringing the order activity down to earth; however, at 99 degrees it's still hot and well above the growth-decline line
- TechInsights' Chip Price Performance Index continued to warn

| Forecast as of June 2022: | 2021     | 2022     |
|---------------------------|----------|----------|
| Semi Equipment (\$B):     | \$ 126.6 | \$ 149.8 |
| Sequential Change         | 36.6%    | 18.3%    |
| Capacity Utilization:     | 97.2%    | 96.9%    |
| ICs (\$B):                | \$ 492.3 | \$ 570.0 |
| Sequential Change         | 27.4%    | 15.8%    |
| IC Units (BU):            | 394.2    | 434.3    |
| Sequential Change         | 23.7%    | 10.2%    |
| Electronics (\$B) :       | \$ 2,574 | \$ 2,758 |
| Sequential Change         | 18.9%    | 7.1%     |

### **TechInsights**

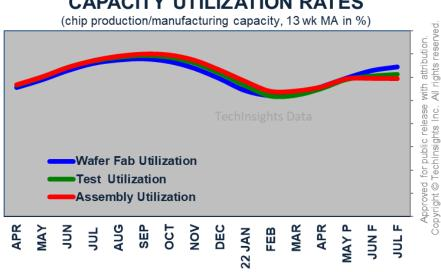
Copyright © 2022 TechInsights. All rights reserved. Distribution rights contained in T&Cs.

# The Chip Insider<sup>®</sup> Graphics

Capacity Utilization Rates:

Utilization rates remain elevated 

Capacity Utilization Rates: chart gives rolling averages for semiconductor wafer fab, test, and assembly



#### CAPACITY UTILIZATION RATES

**TechInsights** 

Copyright © 2022 TechInsights. All rights reserved. Distribution rights contained in T&Cs.

Insights Interview:

### Workforce Development Solutions...

## with Ajit Manocha of SEMI



### What the conversation is about:

- Labor shortages have become the echo pandemic from the ravages COVID has had on the economy.
- This is no truer than in the semiconductor industry, where Workforce Development has long been on the To-Do lists of many.
- Most industry efforts appear to be more about lobbying others to do something about workforce development.
- It's really hard to do something substantive about it but SEMI is.

Click here to watch online



# Semiconductor Analytics

### Last Week in the Semiconductor Market:

Semiconductor sales growth slipped last week, down 4% W/W. The IC weather cooled 7°F. Zooming in on semiconductor growth this week, the 13-wk MA is slowing across all segments with the predicted cooling in chip demand from capacity expansion and macro issues. TechInsights' IC Supply/Demand indices loosened for the week to Balanced. Foundry went to Loose, More Moore to Saturated, while More than Moore and OSAT moved to Balanced. IDM and Analog & Power remained Balanced, NAND stayed Tight, and Auto ICs are still in Shortage.

Chip demand – cooled by inflation and monetary tightening – and capacity expansion are working to ease the shortage. Electronics' Retail Prices are turning down.



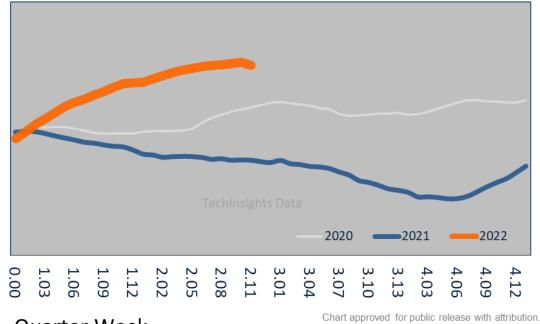
1: Measures Order Activity 2: Measures Pricing Power

## **Electronics Retail Pricing Trends:**

for PC notebooks Tablets Smartphones Cell phones Digital Cameras Appliances TVs

**Electronics Pricing Barometer** 

indexed 13 week moving average



### Quarter.Week

Chart approved for public release with attribution. Copyright © TechInsights Inc. All rights reserved.

**TechInsights** 

Source: Semiconductor Analytics

### Electronics' Retail Prices are turning down

### Insights Interview:

## Innovation in Memory ...

### with Scott DeBoer of Micron Technology



# What the conversation is about:

 Scott DeBoer of Micron Technology has a conversation with Dan Hutcheson about what it takes to innovate in Memory today. Scott leads Micron's global technology development and engineering efforts – from silicon design to high-value system solutions.

Click here to watch online



Copyright © 2022 TechInsights. All rights reserved. Distribution rights contained in T&Cs.

# The Chip Insider® Strategy & Tactics

**Strategy and Tactics:** Chiplets a new design methodology? Becoming Great: Tom Tsuneishi. Lowering blame game probability.

#### Summaries:

Are Chiplets a new design methodology? There's been a great marketing war over nomenclature ownership ever since the industry recognized the future after monolithic SoCs is polylithic SiPs (i.e. single-die System-on-Chip versus multi-die System-in-Package). The technological approach is ancient. In the beginning, Jack Kilby's Integrated Circuit, circa 1958, was made up of multiple die wire-bonded together on a single substrate... I expect the new UCIe initiative (Universal Chiplet Interconnect express) to lock in the use of chiplet... The other 'too many toos' problems are being resolved as well... Companies are figuring out how to test and deliver KGD which are ... Intel was the first to announce this ... The too difficult to design barrier is ... There are also new opportunities here for EDA suppliers to make a polylithic design appear... There are new opportunities in areas such... The point is, it doesn't matter what you call it, the opportunity is there.

#### Becoming Great: Tetsuo (Tom) Tsuneishi's path to greatness

**Comments, Questions & Answers:** Regarding Memory Lithography and Product Strategy.

*Maxims Applied:* Sourcing others lowers blame game probability – Intel was slammed by ...

*"Strategy requires a sense of the whole that reveals the significance of respective parts."* 

– John Lewis Gaddis



in

#### Contact us to get the full report and more




### THE CHIP HISTORY CENTER

The Virtual Museum of Semiconductors

ASML - PAS 2000 Wafer Stepper: Virtually everyone seemed to be entering the semiconductor capital equipment business in the early eighties. Entourages were continuously scouting opportunities in Silicon Valley. Thus, it came as no great surprise when the Dutch Government teamed up with Phillips and ASM to enter the stepper market under the Philips name. Their

first product soon followed—the Sire 3. But the triumvirate was not to last; Philips soon begged out and a fourth company was born: ASM Lithography or ASML as it was to become known. The outcome was introduction of the ASML PAS 2000 Wafer Stepper, which would launch the company onto a stellar path. But it was not easy, as you can find out here.

I was there - Richard George, Project Manager



accomplishing maximum throughput capabilities without sacrificing pattern definition.

High-Intensity Illuminator



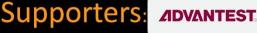
Section

Search

www.chiphistory.org



Q










ex









# The Chip Insider®

## Semiconductor Manufacturing Markets

### Foundry & IDM Capital Expenditures

- Changes Since Last Forecast
- Company Focus
- Advanced Logic & Foundry
- DRAM & NAND
- Semiconductor Manufacturing CapEx
- TechInsights' View



WildPhotons: A person can only grow...

### **TechInsights**

Copyright © 2022 TechInsights. All rights reserved. Distribution rights contained in T&Cs

# **Company Focus**

Spending is expected to decline in 2023 as supply constraints diminish

CAPITAL SPENDING '21 -'23 and '23 growth

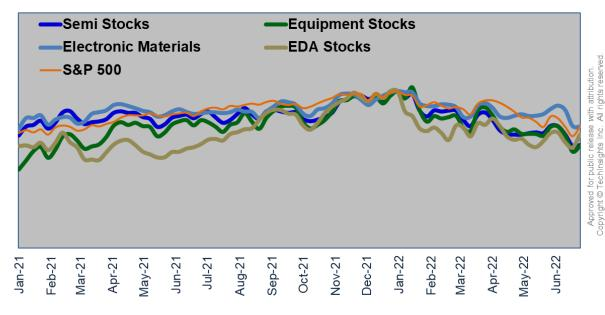


# semiStockWEEK: Three of TechInsights' Semiconductor Stock Indices

increased this week along with the market. Electronic Materials Index hit a new yearly low.

#### Semiconductor Industry Stock Performance Indices

(Stock Prices Indexed to 100 in last week of 2021)



#### TechInsights' Stock Indices:

Semiconductors +0.8% Equipment +4.3% Electronic Materials -0.3% EDA +9.3%





## **Semiconductor Stocks:** Weekly Growth and Forward P/E Ratios by Company

| Weekly Gains 6/24/2022 |                 |             |                         |                 |             |  |  |  |  |  |
|------------------------|-----------------|-------------|-------------------------|-----------------|-------------|--|--|--|--|--|
| Semiconductor Stocks   | Price<br>Change | Forward P/E | Semiconductor Stocks    | Price<br>Change | Forward P/E |  |  |  |  |  |
| IDM                    |                 |             | Fab-lite to Fabless     |                 |             |  |  |  |  |  |
| Intel                  | 4.4%            | 10          | AMD                     | 6.8%            | 16          |  |  |  |  |  |
| Micron                 | 4.8%            | 5           | Analog Devices          | 3.5%            | 14          |  |  |  |  |  |
| ON Semiconductor       | 1.0%            | 11          | Broadcom                | 2.1%            | 2           |  |  |  |  |  |
| Samsung Electronics    | -2.3%           | -           | IBM                     | 5.3%            | 13          |  |  |  |  |  |
| SK hynix               | -5.0%           |             | Infineon                | 2.1%            | 12          |  |  |  |  |  |
| STMicroelectronics     | 1.9%            | 9           | MagnaChip Semiconductor | -10.4%          | 0           |  |  |  |  |  |
| Western Digital        | 1.6%            | 5           | MaxLinear               | 0.9%            | 8           |  |  |  |  |  |
| Foundry & OSAT         |                 |             | MediaTek                | -19.4%          | _           |  |  |  |  |  |
| Amkor                  | 3.8%            | 6           | NVIDIA                  | 7.8%            | 25          |  |  |  |  |  |
| ASE                    | -3.8%           | 7           | Panasonic               | 0.2%            | 9           |  |  |  |  |  |
| GLOBALFOUNDRIES        | 2.3%            | 18          | Qualcomm                | 3.4%            | 9           |  |  |  |  |  |
| JCET                   | -0.2%           | 14          | Silicon Laboratories    | 6.9%            | 31          |  |  |  |  |  |
| SkyWater Technology    | 4.8%            | _           | Skyworks                | 8.7%            | 7           |  |  |  |  |  |
| SMIC                   | -0.8%           | 12          | Texas Instruments       | 3.8%            | 17          |  |  |  |  |  |
| TSMC                   | 1.1%            | 13          |                         |                 |             |  |  |  |  |  |
| UMC                    | -7.9%           | 8           |                         |                 |             |  |  |  |  |  |

**TechInsights' Semiconductor Stock Index** 

eked out a +0.8% gain with top performances by Skyworks, NVIDIA, Silicon Laboratories, and AMD.

IDM +0.9% Foundry & OSAT -0.1% Fabless & Fablite +1.6%

AMD AMD Analog Devices<sup>ADI</sup> Amkor<sup>AMKR</sup> ASE <sup>ASX</sup> Broadcom <sup>AVGO</sup> GLOBALFOUNDRIES <sup>GFS</sup> IBM <sup>IBM</sup> Infineon <sup>IFNNY.PK</sup> Intel <sup>INTC</sup> JCET<sup>600584.SS</sup> Micron Technology <sup>MU</sup> On Semiconductor <sup>ON</sup> Panasonic <sup>PC</sup> MagnaChip Semiconductor <sup>MX</sup> MaxLinear <sup>MXL</sup> MediaTek <sup>2454.TW</sup> NVIDIA <sup>NVDA</sup> Qualcomm <sup>QCOM</sup> Samsung Electronics <sup>005930.KS</sup> Silicon Laboratories <sup>SLAB</sup> SkyWater Technology<sup>SKYT</sup> Skyworks<sup>SWKS</sup> SMIC <sup>SMI</sup> STMicroelectronics<sup>STM</sup> Texas Instruments <sup>TXN</sup> TSMC <sup>TSM</sup> UMC<sup>UMC</sup> Western Digital <sup>WDC</sup>

## Chip Equipment & Related Stocks: Weekly Growth and Forward P/E Ratios by Company

| Weekly Gains      |                 |             |                        |                 |             |  |  |  |  |
|-------------------|-----------------|-------------|------------------------|-----------------|-------------|--|--|--|--|
| Equipment Stocks  | Price<br>Change | Forward P/E | Equipment Stocks       | Price<br>Change | Forward P/E |  |  |  |  |
| Wafer Fab:        |                 |             | Test:                  |                 |             |  |  |  |  |
| Applied Materials | 8.4%            | 1           | Advantest              | 1.7%            | _           |  |  |  |  |
| ASM International | 5.4%            | 18          | Teradyne               | 9.1%            | 13          |  |  |  |  |
| ASML              | 8.9%            | 22          | FormFactor             | 12.8%           | 17          |  |  |  |  |
| KLA               | 8.8%            | 13          |                        |                 |             |  |  |  |  |
| Lam Research      | 7.4%            | 11          | Assembly:              |                 |             |  |  |  |  |
| Onto Innovation   | 8.9%            | -           | BESI                   | -1.2%           | _           |  |  |  |  |
| Nikon             | -5.8%           | -           | Kulicke & Soffa        | 4.5%            | 7           |  |  |  |  |
| TEL               | -2.7%           | -           | ASM Pacific Technology | 1.9%            |             |  |  |  |  |
| Veeco Instruments | 5.5%            | 10          |                        |                 |             |  |  |  |  |

Above Avg Top 4-6 Top 1-3

**TechInsights' Semiconductor Equipment Stock Index** was led up by FormFactor who was this week's biggest winner. Teradyne, ASML, and Onto Innovation also claimed three of the top six stock spots this week.

WFE +5.0% Test +7.9% Assembly +1.7%

Applied Materials AMAT Advantest ATEYY ASM International ASMIY ASM Lithography ASML ASM Pacific <sup>0522.HK</sup> BE Semiconductor <sup>BESIY.PK</sup> FormFactor <sup>FORM</sup> KLA <sup>KLAC</sup> Kulicke & Soffa <sup>KLIC</sup> Lam Research <sup>LRCX</sup> Onto Innovation <sup>ONTO</sup> Nikon <sup>7731</sup> Teradyne <sup>TER</sup> Tokyo Electron Limited <sup>8035</sup> Veeco <sup>VECO</sup>

## Electronic Materials Stocks: Weekly Growth and Forward P/E Ratios by Company

| Weekly Gains                         |             |    |                   |           |         | 6/24/2022   |  |
|--------------------------------------|-------------|----|-------------------|-----------|---------|-------------|--|
| EDA & Electronic Materials<br>Stocks | Eorward P/E |    |                   |           |         | Forward P/E |  |
| EDA                                  |             |    | DNP               | -1        | .8%     | _           |  |
| Cadence                              | 10.2%       | 32 | DuPont de Nemours | 3         | .9%     | 5           |  |
| Synopsys                             | 7.2%        | 30 | JSR               | 2         | .3%     | -           |  |
| Ansys                                | 10.5%       | 27 | Shin-Etsu         | -7        | .9%     | -           |  |
| Electronic Materials                 |             |    | SOITEC            | 1         | .8%     | _           |  |
| BASF                                 | -5.9%       | 2  | Tokyo Ohka        | 0         | .8%     | _           |  |
| CMC Materials                        | 4.1%        | 22 |                   |           |         |             |  |
|                                      |             |    | 1                 | Above Avg | Top 4-6 | Top 1-3     |  |

**TechInsights' EDA Stock Index** was led up by Ansys and Cadence.

TechInsights' Electronic Materials Stock Index decreased this week.

Ansys, Inc. <sup>ANSS</sup> BASF <sup>BASFY</sup> CMC Materials <sup>CCMP</sup> Cadence <sup>CDNS</sup> DNP <sup>7912</sup> DuPont <sup>DD</sup> JSR <sup>4185</sup> Shin-Etsu <sup>4063</sup> SOITEC<sup>SOI.PA</sup> Synopsys <sup>SNPS</sup> Tokyo Ohka <sup>4186</sup>



| The Prior       | TechInsights' Indices of Chip Industry Stocks |                     |                     |               | Weekly Growth  |                     |                     | nies          | Growth          | n       | wth               | e of<br>th | 500                | 500<br>th |                   |
|-----------------|---|---------------------|---------------------|---------------|----------------|---------------------|---------------------|---------------|-----------------|---------|-------------------|------------|--------------------|-----------|-------------------|
| Week's<br>Close | Semi<br>Stocks                                | Equipment<br>Stocks | Materials<br>Stocks | EDA<br>Stocks | Semi<br>Stocks | Equipment<br>Stocks | Materials<br>Stocks | EDA<br>Stocks | Companies<br>Up | Max Gro | Companies<br>Down | Min Growth | Range of<br>Growth | S&P 5     | S&P 500<br>Growth |
| 19-Nov-21       | 98.3  | 97.5                | 98.2                | 99.4          | 2.6%           | 2.1%                | -0.4%               | 3.2%          | 39              | 12.2%   | -16               | -16.8%     | 29.0%              | 98.6      | 0.3%              |
| 26-Nov-21       | 97.7  | 96.0                | 95.5                | 96.8          | -0.6%          | -1.6%               | -2.8%               | -2.7%         | 16              | 11.8%   | -39               | -9.6%      | 21.4%              | 98.6      | 0.1%              |
| 03-Dec-21       | 95.9  | 94.5                | 92.9                | 95.0          | -1.9%          | -1.6%               | -2.7%               | -1.9%         | 12              | 6.0%    | -44               | -11.1%     | 17.1%              | 95.2      | -3.5%             |
| 10-Dec-21       | 97.5  | 96.9                | 95.7                | 98.8          | 1.6%           | 2.6%                | 3.0%                | 4.0%          | 40              | 13.2%   | -15               | -7.5%      | 20.7%              | 98.9      | 3.8%              |
| 17-Dec-21       | 94.7  | 93.8                | 97.7                | 96.5          | -2.9%          | -3.2%               | 2.1%                | -2.3%         | 12              | 25.6%   | -43               | -15.6%     | 41.2%              | 96.9      | -1.9%             |
| 24-Dec-21       | 98.6  | 97.7                | 99.3                | 100.2         | 4.1%           | 4.2%                | 1.7%                | 3.8%          | 50              | 13.8%   | -6                | -2.8%      | 16.6%              | 99.2      | 2.3%              |
| 31-Dec-21       | 100.0   | 100.0               | 100.0               | 100.0         | 1.5%           | 2.3%                | 0.7%                | -0.2%         | 44              | 8.1%    | -11               | -2.7%      | 10.8%              | 100.0     | 0.9%              |
| 07-Jan-22       | 96.6  | 96.3                | 99.4                | 89.7          | -3.4%          | -3.7%               | -0.6%               | -10.3%        | 10              | 7.4%    | -45               | -17.5%     | 24.9%              | 98.1      | -1.9%             |
| 14-Jan-22       | 98.5  | 102.0               | 99.3                | 87.4          | 2.0%           | 5.9%                | -0.1%               | -2.5%         | 36              | 23.7%   | -20               | -4.9%      | 28.6%              | 97.8      | -0.3%             |
| 21-Jan-22       | 90.1  | 90.4                | 93.8                | 81.0          | -8.5%          | -11.4%              | -5.6%               | -7.3%         | 3               | 5.1%    | -53               | -20.3%     | 25.4%              | 92.3      | -5.7%             |
| 28-Jan-22       | 87.1  | 84.5                | 92.4                | 79.7          | -3.4%          | -6.6%               | -1.5%               | -1.7%         | 11              | 5.0%    | -45               | -21.8%     | 26.8%              | 93.0      | 0.8%              |
| 04-Feb-22       | 90.2  | 87.3                | 92.3                | 81.5          | 3.5%           | 3.3%                | -0.1%               | 2.3%          | 41              | 17.5%   | -13               | -4.3%      | 21.8%              | 94.4      | 1.6%              |
| 11-Feb-22       | 89.6  | 86.1                | 93.2                | 78.7          | -0.7%          | -1.4%               | 1.0%                | -3.4%         | 20              | 10.6%   | -33               | -8.9%      | 19.5%              | 92.7      | -1.8%             |
| 18-Feb-22       | 90.1  | 86.8                | 93.0                | 75.0          | 0.6%           | 0.8%                | -0.2%               | -4.7%         | 28              | 12.2%   | -26               | -7.0%      | 19.2%              | 91.2      | -1.6%             |
| 25-Feb-22       | 90.1  | 87.5                | 91.9                | 82.5          | 0.0%           | 0.8%                | -1.3%               | 9.9%          | 30              | 14.7%   | -25               | -9.5%      | 24.2%              | 92.0      | 0.8%              |
| 04-Mar-22       | 85.3  | 81.4                | 86.8                | 81.5          | -5.3%          | -6.9%               | -5.5%               | -1.2%         | 7               | 6.4%    | -48               | -18.6%     | 25.0%              | 90.8      | -1.3%             |
| 11-Mar-22       | 82.1  | 79.7                | 87.1                | 76.9          | -3.7%          | -2.2%               | 0.3%                | -5.7%         | 9               | 9.7%    | -45               | -11.1%     | 20.8%              | 88.2      | -2.9%             |
| 18-Mar-22       | 87.9  | 90.3                | 92.7                | 83.7          | 7.1%           | 13.3%               | 6.5%                | 8.8%          | 53              | 31.3%   | -2                | -5.9%      | 37.2%              | 93.6      | 6.2%              |
| 25-Mar-22       | 89.1  | 91.8                | 94.0                | 82.9          | 1.3%           | 1.7%                | 1.3%                | -0.9%         | 36              | 9.2%    | -16               | -5.5%      | 14.7%              | 95.3      | 1.8%              |
| 01-Apr-22       | 85.4  | 87.8                | 91.5                | 86.1          | -4.2%          | -4.3%               | -2.6%               | 3.9%          | 5               | 5.0%    | -50               | -23.1%     | 28.1%              | 95.4      | 0.1%              |
| 08-Apr-22       | 80.1  | 81.9                | 87.1                | 82.3          | -6.2%          | -6.8%               | -4.8%               | -4.4%         | 2               | 5.5%    | -53               | -17.6%     | 23.1%              | 94.2      | -1.3%             |
| 15-Apr-22       | 78.1  | 79.2                | 86.4                | 76.9          | -2.5%          | -3.3%               | -0.9%               | -6.6%         | 6               | 4.2%    | -49               | -10.9%     | 15.1%              | 92.2      | -2.1%             |
| 22-Apr-22       | 77.8  | 80.5                | 87.4                | 75.2          | -0.3%          | 1.6%                | 1.3%                | -2.2%         | 30              | 9.3%    | -25               | -18.8%     | 28.1%              | 89.6      | -2.8%             |
| 29-Apr-22       | 77.8  | 78.2                | 88.2                | 75.7          | 0.0%           | -2.9%               | 0.9%                | 0.7%          | 22              | 21.1%   | -32               | -14.9%     | 36.0%              | 86.7      | -3.3%             |
| 06-May-22       | 78.6  | 78.3                | 87.3                | 72.6          | 0.9%           | 0.1%                | -1.0%               | -4.1%         | 30              | 12.0%   | -25               | -11.7%     | 23.7%              | 86.5      | -0.2%             |
| 13-May-22       | 79.0  | 78.1                | 87.5                | 71.4          | 0.5%           | -0.1%               | 0.2%                | -1.6%         | 28              | 8.2%    | -25               | -10.0%     | 18.2%              | 84.4      | -2.4%             |
| 20-May-22       | 78.6  | 77.3                | 88.3                | 74.5          | -0.5%          | -1.1%               | 1.0%                | 4.3%          | 22              | 17.9%   | -30               | -7.7%      | 25.6%              | 81.9      | -3.0%             |
| 27-May-22       | 82.3  | 81.9                | 90.9                | 78.7          | 4.8%           | 6.0%                | 2.9%                | 5.6%          | 48              | 30.3%   | -7                | -7.8%      | 38.1%              | 87.2      | 6.6%              |
| 03-Jun-22       | 82.1  | 82.0                | 92.6                | 78.9          | -0.3%          | 0.1%                | 1.9%                | 0.3%          | 29              | 7.7%    | -26               | -4.6%      | 12.3%              | 86.2      | -1.2%             |
| 10-Jun-22       | 77.8  | 77.3                | 90.3                | 73.8          | -5.2%          | -5.7%               | -2.5%               | -6.5%         | 6               | 9.7%    | -49               | -11.9%     | 21.6%              | 81.8      | -5.1%             |
| 17-Jun-22       | 72.0  | 69.1                | 82.3                | 71.2          | -7.5%          | -10.6%              | -8.9%               | -3.6%         | 2               | 4.0%    | -53               | -17.3%     | 21.3%              | 77.1      | -5.8%             |
| 24-Jun-22       | 72.5  | 72.1                | 82.0                | 77.8          | 0.8%           | 4.3%                | -0.3%               | 9.3%          | 41              | 12.8%   | -14               | -19.4%     | 32.2%              | 82.1      | 6.4%              |

# Links to Conference Call Transcripts

June 24<sup>th</sup>

None this week.

June 17<sup>th</sup> and before

Honeywell International Inc.'s (HON) Management Presents at Leadership Webcast Series - Innovations in Sustainable Buildings (Transcript) ASML Holding N.V. (ASML) Management presents at Goldman Sachs Global Semiconductor Virtual Conference (Transcript) Cisco Systems, Inc.'s (CSCO) Management Presents at Nasdag Investor Conference (Transcript) NXP Semiconductors N.V. (NXPI) CEO Kurt Sievers Presents at Jefferies and Nasdag Conference Presentation (Transcript) ON Semiconductor Corporation's (ON) Management Presents at BofA Securities 2022 Global Technology Conference (Transcript) Qualcomm, Inc. (QCOM) Presents at Bank of America 2022 Global Technology Conference Western Digital Corp. (WDC) Presents at BofA Securities 2022 Global Technology Conference (Transcript) DuPont de Nemours, Inc. (DD) CEO Ed Breen Presents at Deutsche Bank's 13th Annual Global Materials Conference (Transcript) Intel Corporation's (INTC) Management Presents at Bank of America Securities Global Technology Brokers Conference (Transcript) HP Inc's (HPQ) CEO Enrique Lores on Cowen 50th Annual Technology, Media & Telecom Conference (Transcript) International Business Machines Corporation's (IBM) CEO Arvind Krishna Presents at Bernstein 38th Annual Strategic Decisions **Conference (Transcript)** American Superconductor Corporation (AMSC) CEO Daniel McGahn on Q4 2021 Results - Earnings Call Transcript Texas Instruments Incorporated's (TXN) CEO Rich Templeton Presents at Bernstein 38th Annual Strategic Decisions Conference (Transcript) HP Inc.'s (HPQ) CEO Enrique Lores at Bernstein's 38th Annual Strategic Decisions Conference (Transcript)

**TechInsights** 

Copyright © 2022 TechInsights. All rights reserved. Distribution rights contained in T&Cs.

# Links to Conference Call Transcripts

QUALCOMM Incorporated's (QCOM) CEO Cristiano Amon Presents at Bernstein 38th Annual Strategic Decisions Brokers Conference (Transcript) Lam Research Corporation (LRCX) CEO Tim Archer Presents at Bernstein 38th Annual Strategic Decisions Conference (Transcript) Broadcom Inc. (AVGO) CEO Hock Tan on Q2 2022 Results and VMware Acquisition (Transcript) HP Inc. (HPQ) CEO Enrique Lores on Q2 2022 Results - Earnings Call Transcript NVIDIA Corporation (NVDA) CEO Jensen Huang On Q1 2023 Results - Earnings Call Transcript Applied Materials, Inc. (AMAT) CEO Gary Dickerson on Q2 2022 Results - Earnings Call Transcript Synopsys, Inc. (SNPS) CEO Aart de Geus on Q2 2022 Results - Earnings Call Transcript Analog Devices, Inc. (ADI) CEO Vincent Roche on Q2 2022 Results - Earnings Call Transcript Camtek Ltd. (CAMT) CEO Rafi Amit on Q1 2022 Results - Earnings Call Transcript GlobalFoundries Inc.'s (GFS) CEO Thomas Caulfield on Q1 2022 Results - Earnings Call Transcript Microchip Technology Incorporated (MCHP) CEO Ganesh Moorthy on Q4 2022 Results - Earnings Call Transcript Veeco Instruments Inc. (VECO) CEO Bill Miller on Q1 2022 Results - Earnings Call Transcript Kulicke and Soffa Industries' (KLIC) CEO Fusen Chen on Q2 2022 Results - Earnings Call Transcript Axcelis Technologies, Inc. (ACLS) CEO Mary Puma on Q1 2022 Results - Earnings Call Transcript Advanced Energy Industries, Inc. (AEIS) CEO Stephen Kelley on Q1 2022 Results - Earnings Call Transcript Qorvo, Inc. (QRVO) CEO Bob Bruggeworth on Q4 2022 Results - Earnings Call Transcript Magnachip Semiconductor Corporation (MX) CEO YJ Kim on Q1 2022 Results - Earnings Call Transcript SkyWater Technology, Inc. (SKYT) CEO Thomas Sonderman on Q1 2022 Results - Earnings Call Transcript Lattice Semiconductor Corporation (LSCC) CEO Jim Anderson on Q1 2022 Results - Earnings Call Transcript

# Links to **Conference Call** Transcripts

Onto Innovation's (ONTO) CEO Michael Plisinski on Q1 2022 Results - Earnings Call Transcript Advanced Micro Devices, Inc.'s (AMD) CEO Dr. Lisa Su on Q1 2022 Results - Earnings Call Transcript Skyworks Solutions, Inc. (SWKS) CEO Liam Griffin on Q2 2022 Results - Earnings Call Transcript Cirrus Logic, Inc. (CRUS) CEO John Forsyth on Q4 2022 Results - Earnings Call Transcript ams-OSRAM AG (AMSSY) CEO Alex Everke on Q1 2022 Results - Earnings Call Transcript Vishay Intertechnology, Inc. (VSH) CEO Gerald Paul on Q1 2022 Results - Earnings Call Transcript NXP Semiconductors N.V. (NXPI) CEO Kurt Sievers on Q1 2022 Results - Earnings Call Transcript DuPont de Nemours, Inc. (DD) CEO Ed Breen on Q1 2022 Results - Earnings Call Transcript Cabot Corporation (CBT) CEO Sean Keohane on Q2 2022 Results - Earnings Call Transcript Amkor Technology, Inc. (AMKR) CEO Giel Rutten on Q1 2022 Results - Earnings Call Transcript SK hynix Inc. (HXSCF) Management on Q1 2022 Results - Earnings Call Transcript Advantest Corporation (ATEYY) CEO Yoshiaki Yoshida On Q4 2021 Results - Earnings Call Transcript BE Semiconductor Industries N.V.'s (BESIY) CEO Richard Blickman on Q1 2022 Results - Earnings Call Transcript Honeywell International Inc. (HON) CEO Darius Adamczyk on Q1 2022 Results - Earnings Call Transcript BASF SE (BASFY) CEO Martin Brudermüller on Q1 2022 Results - Earnings Call Transcript MaxLinear, Inc. (MXL) CEO Kishore Seendripu on Q1 2022 Results - Earnings Call Transcript Qualcomm, Inc. (QCOM) CEO Cristiano Amon on Q2 2022 Results - Earnings Call Transcript FormFactor, Inc. (FORM) CEO Michael Slessor on Q1 2022 Results - Earnings Call Transcript MKS Instruments' (MKSI) CEO John Lee on Q1 2022 Results - Earnings Call Transcript



# **TechInsights recent uploads**

#### Chip Market Research Services Uploads: ForecastPro Module:

- TCI Graphics V22.06
- Long-Term Semi and Eqpt Forecast V22.06
- Packaging Demand V22.06
- CapEx Distribution V22.06
- Semiconductor Forecast V22.06
- Design Completions V22.05
- Electronics & Macroeconomy V22.03
- Diffusion Rates and Utilization V22.03
- Silicon Demand V22.03

#### Equipment Database Module:

- Scanner & Stepper Shipments V22.06
- IC Equipment Forecast:
  - Yearly V22.05
- WFE by Applications V22.05
- WFE Equipment Market Shares:
  - Yearly V22.05
  - Quarterly V22.05

#### **Customer Satisfaction Survey Uploads:**

- 2022 CSS Databases
- 2022 Survey Documents

#### **Critical Subsystems Uploads:**

- Critical Subsystems Forecasts V22.05
- Device Forecast Summary V22.05
- Manufacturing Equipment Forecasts V22.05
- Substrate Processing Equipment Shipments V22.05
- Substrate Processing Equipment Installed Base V22.05
- Chamber Shipments V22.05
- Supplier Shares V22.03

#### **Test Connectivity Reports:**

- Test and Burn-In Socket Report : V21.04
- Probe Card Report: V21.04
- Device Interface Board Report: V20.05

### Terms and Conditions, Notices, and Disclaimers, etc.

By accepting this report, opening it, or using it you are agreeing to these terms This report contains valuable data, intellectual property, and trade secrets developed or acquired by TechInsights. You have a limited license to hold these materials but do not become the owner of any material. The materials provided are protected by copyright, trade secret, and trademark law. This presentation has been approved by TechInsights for public release with attribution. The information in the materials may be used by you on a limited basis in your own documents provided that those documents are not-for-sale; TechInsights' name, brand, or trademarks are not used to endorse a product or company for sales purposes; TechInsights is clearly referred to as the source of such information; and you obtain written approval prior to use.

This report is provided on an "AS IS," "WHERE IS", "WHERE AVAILABLE", "WITH ALL FAULTS" basis. TechInsights does not warrant these materials or the information provided therein, either expressly or impliedly, for any particular purpose and TechInsights specifically disclaims any express or implied warranties, including but not limited to, any express or implied warranties of TITLE, ACCURACY, NON-INFRINGEMENT, MERCHANTABILITY or FITNESS FOR ANY PARTICULAR PURPOSE OR USE.

The sources of the information in this report include numerous individual reports, memos and bulletins from various segments of the industry, annual reports, financial reports, interviews, questionnaires, surveys, technical symposia, trade journals, technical journals and individual assessments by knowledgeable company or industry representatives as well as our own analysis and judgment. Some companies are more cooperative about providing information than others and some companies decline to provide or validate the accuracy of any information. Although the information provided is obtained or compiled from sources TechInsights believes to be reliable given the oftentimes difficult circumstances under which it is collected, TechInsights beliable to you or any third party, whether in contract, tort or under any other legal theory, for any direct, indirect, special, consequential or incidental damages, or any other damages of any kind even if TechInsights has been advised of the possibility thereof.

We receive letters and e-mails on current topics covered in our services and/or reports that are of interest to our subscribers, as well as comments on our reports. We value that subscriber input and like to use it. By submitting such material to us, unless you tell us specifically not to publish it, or except to the extent that you give us an embargo date before which you instruct us not to publish it, you authorize us to publish and republish it in any form or medium, to edit it for style and length, and to comment upon or criticize it and to publish others' comments or criticisms concerning it, as the case may be.

This report may contain information concerning stocks that is obtained from the opinions of industry analysts. Quoted past results are not necessarily indicative of future performance. None of the information should be seen as a recommendation to buy or sell any securities. We are not stock analysts or investment advisors. You should contact a registered investment advisor as to the nature, potential, value or suitability of any particular investment action. No information provided is investment advice and any such information is just an opinion and is not tailored to the investment needs of any specific person. Certain statements in this report, other than statements of historical fact, and other written or oral statements made by TechInsights may be forward-looking. In some cases, you can identify forward-looking statements by terminology such as "may", "will", "should", "expects", "intends", "plans", "anticipates", "believes", "thinks", "estimates", "seeks", "predicts", "potential", and similar expressions. Although TechInsights believes that these statements are based on reasonable assumptions, they are subject to numerous factors, risks and uncertainties that could cause actual results and outcomes to be materially different from those stated or projected. Those factors, among others, could cause actual results and outcomes. New risks and uncertainties arise from time, and TechInsights can not predict those events or how they may affect you, the reader. TechInsights Inc does not have any intention or obligation to update forward-looking statements after the date of this report.

No part of this report may be used in any legal proceedings nor may any of these materials or the information contained therein be disclosed to any third party, including investors or affiliated firms belonging to investors, outside directors or to your affiliated companies, or reproduced or transmitted to any third party, in any form or by any means – mechanical, electronic, photocopying, duplication, microfilming, videotape, verbally or otherwise – without the prior written permission of TechInsights.

The Chip Insider® and the CSS 10 BEST logo are registered trademarks of TechInsights Inc. All other trademarks, service marks, and logos are the property of their respective owners.

