Semiconductor WEEK:

July 29, 2022

An overview of results and conclusions from recent reports at TechInsights

Chip Market Research Services

It's still warm and sunny, but there's bifurcation

- Order activity for semiconductor equipment continued to cool off, slipping to 88 degrees
- Despite the recent slowdown, order activity remains in a healthy expansion phase
- Fab Capacity Utilization by Wafer Size

Semiconductor Analytics

Last Week in the Semiconductor Market:

Semiconductor sales growth turned up sequentially and was 17% above 2021 levels last week. The IC weather cooled 0°F. Zooming in on DRAMs this week, the 13-wk MA continues to head towards zero Y/Y growth range after peaking in early March. TechInsights forecasts DRAM will reach \$103B in 2022, with Y/Y growth of 8% that dips to 3% in 2023.

TechInsights' IC Supply/Demand indices held last week at Saturated, as conditions were mostly unchanged in a buyer's market. More than Moore Foundry rose out of a Glut into Saturated levels. Chip demand is being cooled by inflation and monetary tightening. Capacity expansion and Just-in-Case are driving up supply and inventory.

Electronics' Retail Prices are declining.

Customer Satisfaction Survey

White Paper: Nidec SV TCL – Five Star Partner to Customers

Chip History Center

Time Line: Teradyne J259 IC Test System: This was the first truly computer-controlled IC test system.

People: The Rise of ASML: **Martin van den Brink**, employee number 1 at ASML, describes what was like to take on lithography's giants and win in this 2006 interview.

The Chip Insider

Strategy and Tactics: SEMICON West and Forecast perspectives. SMIC's 7nm Chips. EUV changing Fab Economics...

Semiconductor Stocks

- TechInsights' Semiconductor Stock Indices continued to soar this week along with the market
- Semiconductor Stock Index was led up by ON Semiconductor
- Semiconductor Equipment Stock Index was led up by ASM International
- EDA Stock Index was led up by Cadence
- Electronics Materials Stock Index was led up by Entegris
- Hottest Stocks: ON Semiconductor, Cadence, ASM International, STMicroelectronics, Texas Instruments, Infineon, and Synopsys

TechInsights

Mile SYTCL

Five Star Partner to Customers

TechInsights Customer Satisfaction Survey 2022



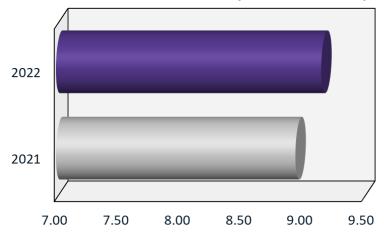




Nidec SV TCL awarded one of THE BEST Suppliers in Test Subsystems

- Nidec SV TCL, a leading global supplier of innovative MEMS probes, highperformance probe cards, and semiconductor test solutions receives THE BEST Test Subsystems Suppliers award for 10th consecutive year
- Earns 5 Stars from customers with an excellent 9.16 rating
 - up 21 basis points from last year
- Nidec SV TCL continued commitment to customers provides outstanding fivestar customer satisfaction

Nidec SV TCL's THE BEST Test Subsystems Award History



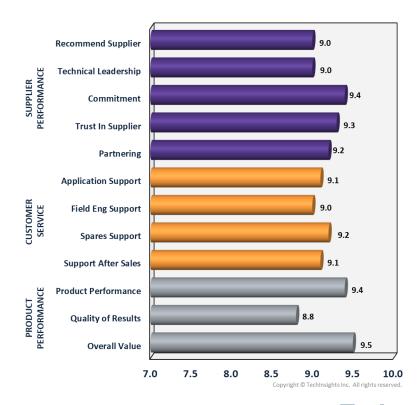
Copyright © TechInsights Inc. All rights reserved.



How Customers Perceive Nidec SV TCL

- Improves ratings in 10 categories
 - trust in supplier, product performance, and overall value up 50 basis points
 - field engineering support up 30 basis points
 - recommend supplier, technical leadership, commitment, and application support up 20 basis points
 - spares support and support after sales up 10 basis points
- Customers award Nidec SV TCL with a 9.2 average rating in both Supplier Performance and Product Performance
- Highest scores*
 - Overall Value
 - Commitment
 - Product Performance
 - Trust In Supplier

*Listed in order of score, highest to lowest







The Chip Insider®'s Graphics File





It's still warm and sunny, but there's bifurcation

- Order activity for semiconductor equipment continued to cool off, slipping to 88 degrees
- Despite the recent slowdown, order activity remains in a healthy expansion phase
- Bookings and backlogs are still hovering at record levels, especially for WFE suppliers
- TechInsights' Chip Price Performance Index continued to head south

| Forecast as of July 2022: | 2021 | 2022 |
|---------------------------|----------|----------|
| Semi Equipment (\$B): | \$ 126.6 | \$ 143.1 |
| Sequential Change | 36.6% | 13.0% |
| Capacity Utilization: | 97.2% | 96.5% |
| ICs (\$B): | \$ 492.3 | \$ 555.8 |
| Sequential Change | 27.4% | 12.9% |
| IC Units (BU): | 394.2 | 426.0 |
| Sequential Change | 23.7% | 8.1% |
| Electronics (\$B) : | \$ 2,574 | \$ 2,732 |
| Sequential Change | 18.9% | 6.1% |



Contact us to access more details

The Chip Insider® Graphics

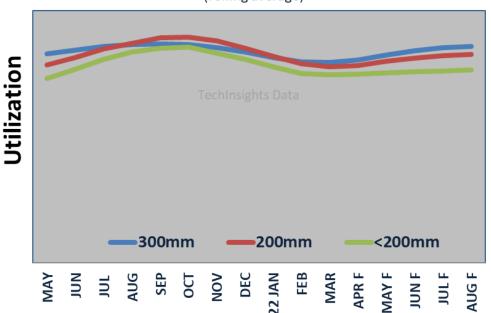
Capacity Utilization by Wafer Size:

Utilization rates remain high across the board

Fab Capacity Utilization by Wafer Size: Chart gives rolling averages for 300mm, 200mm, and smaller silicon wafers

Fab Capacity Utilization by Wafer Size

(rolling average)



Approved for public release with attribution. Copyright © Techinsights Inc. All rights reserved

Insights Interview:

Workforce Development Solutions...

with Ajit Manocha of SEMI



What the conversation is about:

- Labor shortages have become the echo pandemic from the ravages COVID has had on the economy.
- This is no truer than in the semiconductor industry, where Workforce Development has long been on the To-Do lists of many.
- Most industry efforts appear to be more about lobbying others to do something about workforce development.
- It's really hard to do something substantive about it but SEMI is.

Click here to watch online



Semiconductor Analytics

Last Week in the Semiconductor Market:

Semiconductor sales growth turned up sequentially and was 17% above 2021 levels last week. The IC weather cooled 0°F. Zooming in on DRAMs this week, the 13-wk MA continues to head towards zero Y/Y growth range after peaking in early March. TechInsights forecasts DRAM will reach \$103B in 2022, with Y/Y growth of 8% that dips to 3% in 2023.

TechInsights' IC Supply/Demand indices held last week at Saturated, as conditions were mostly unchanged in a buyer's market. More than Moore Foundry rose out of a Glut into Saturated levels. Chip demand is being cooled by inflation and monetary tightening. Capacity expansion and Just-in-Case are driving up supply and inventory.

Electronics' Retail Prices are declining.



1: Measures Order Activity 2: Measures Pricing Power



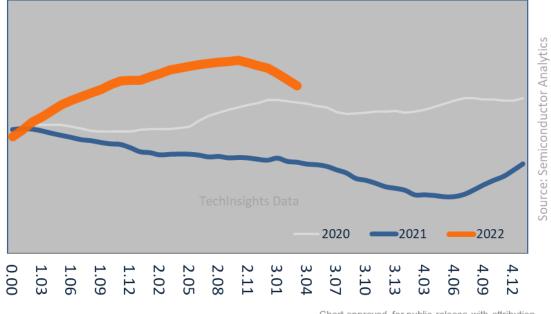
Electronics Retail Pricing Trends:

for PC notebooks Tablets Smartphones Cell phones Digital Cameras Appliances TVs

Electronics' Retail Prices are declining

Electronics Pricing Barometer

indexed 13 week moving average



Quarter.Week

Chart approved for public release with attribution.

Copyright © TechInsights Inc. All rights reserved.



Insights Interview:

Innovation in Memory ...

with Scott DeBoer of Micron Technology



What the conversation is about:

Technology has a conversation with Dan Hutcheson about what it takes to innovate in Memory today. Scott leads Micron's global technology development and engineering efforts – from silicon design to high-value system solutions.

Click here to watch online



The Chip Insider® Strategy & Tactics

Strategy and Tactics: SEMICON West and Forecast perspectives. SMIC's 7nm Chips. EUV changing Fab Economics...

Summaries:

SEMICON West was packed as the world's silicon-birds came back to their migratory path, after two years of various COVID forced lockdowns, in an attempt to regain their bearings on where the industry was going. SEMI did better than their normal excellent job of running things. Its speaker series has really come along and this year's star-studded cast of keynote speakers was a treat, though as usual I was too busy meeting people to attend most. There were some notable ones. There was the Director of NIST. It was the first time ever a NIST Director came to SEMICON. There was the perennial Gary Dickerson from Applied Materials, who said equipment intensity will remain constant as semiconductors rise, while business leaders have become convinced they can't be successful without chips. Seeing the fireside chat with IBM's Arvind Krishna and Mukesh Khare was a real treat as well. Moreover, San Francisco appeared much heathier than the crack-head infested city we'd experienced late last year. Everyone generally enjoyed themselves ... especially those who were coming

into town from heat-wave regions. Probably the most important reason people came was to get a gauge on where the industry was going into the second half and 2023 as well. At the start of the year, everyone assumed we had another two-year run of growth.

SMIC's 7nm Chips: Tom's Hardware report of a Minerva bitcoin miner teardown by TechInsights uncovered early results of "initial images suggest it is a close copy of TSMC 7nm process technology," according to TechInsights. The real fact TechInsights uncovered it here is that it exists. SMIC was working on 7nm back in 2018-19 and announced its availability in 1Q2020 with risk production scheduled for 4Q2020, which is when the first tape-out was announced...

However, SMIC long struggled with ... so many, including myself, didn't believe it was commercially feasible for anything other than ... The other issue is power, for which ... The common wisdom – not mine – would also argue ... This is where the geopolitics of Technology Sovereignty hits a potential inflection point.

"Forecasting is difficult... Especially when it's about the future"

- Yogi Berra

Contact us to get the full report and more

TechInsights

Time Line: Teradyne J259 IC Test System: This was the first truly computer-controlled IC test system. Introduced in 1966 it sported a DEC mini-computer. With a paper-tape reader and teletype as I/O it went for the astounding price of \$58,500. It was a runaway best seller and established Teradyne's position as a leader in the emergent IC testing market following a long-time leadership position in discrete testing.

Click on the link to find the true story behind the curious naming of the J259.





People: The Rise of ASML: Martin van den Brink, employee number 1 at ASML, describes what was like to take on lithography's giants and win in this 2006 interview. At the time ASML was at the forefront of the productivity revolution and Europe's Hi-Tech turnaround.

Find out what the critical decisions were and how they were made as this once small company, from a small country below sea level, climbed the highest peaks of Hi-Tech....



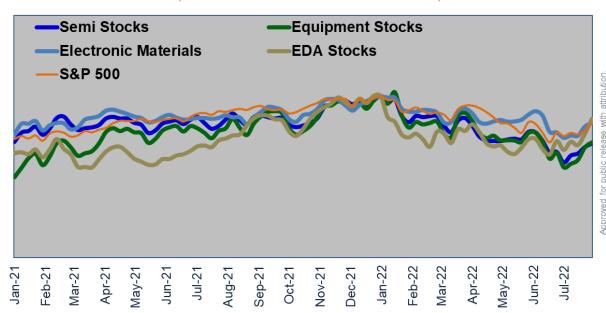
semiStockVEEK: TechInsights' Semiconductor Stock Indices continued to

soar this week along with the market as solid quarter earnings reports are being released.



Semiconductor Industry Stock Performance Indices

(Stock Prices Indexed to 100 in last week of 2021)



TechInsights' Stock Indices:

Semiconductors +2.4% Equipment +3.3% Electronic Materials +2.2% EDA +9.0%

Semiconductor Stocks:

Weekly Growth and Forward P/E Ratios by Company

| Weekly Gains 7/29/2022 | | | | | | | | |
|------------------------|-----------------|-------------|-------------------------|-----------------|-------------|--|--|--|
| Semiconductor Stocks | Price Change | Forward P/E | Semiconductor Stocks | Price Change | Forward P/E | | | |
| IDM | | | Fab-lite to Fabless | | | | | |
| Intel | -7.4% | 11 | AMD | 7.2% | 18 | | | |
| Micron | 0.9% | 9 | Analog Devices | 5.3% | 17 | | | |
| ON Semiconductor | 12.4% | 12 | Broadcom | 4.5% | 13 | | | |
| Samsung Electronics | 0.2% | _ | IBM | 1.9% | 13 | | | |
| SK hynix | -2.1% | | Infineon | 8.7% | 12 | | | |
| STMicroelectronics | 9.3% | 10 | MagnaChip Semiconductor | -5.5% | 12 | | | |
| Western Digital | 4.0% | 6 | MaxLinear | 4.1% | 9 | | | |
| Foundry & OSAT | | | MediaTek | -3.1% | _ | | | |
| Amkor | 7.1% | 7 | NVIDIA | 4.9% | 28 | | | |
| ASE | 3.7% | 6 | Panasonic | -0.4% | 11 | | | |
| GLOBALFOUNDRIES | 6.9% | 21 | Qualcomm | -5.6% | 12 | | | |
| JCET | 1.4% | 13 | Silicon Laboratories | 5.1% | 33 | | | |
| SkyWater Technology | 5.0% | _ | Skyworks | 2.6% | 9 | | | |
| SMIC | -3.1% | 11 | Texas Instruments | 9.1% | 18 | | | |
| TSMC | 2.5% | 13 | | | | | | |
| UMC | -3.7% | 7 | | | | | | |

TechInsights' Semiconductor Stock Index was led up by ON Semiconductor, who was this week's biggest winner.

STMicroelectronics, Texas Instruments, and Infineon were also top performers this week.

IDM +2.5% Foundry & OSAT +2.5% Fabless & Fablite +2.8%

AMD AMD Analog Devices ADI Amkor AMKR ASE ASX Broadcom AVGO GLOBALFOUNDRIES GFS IBM IBM Infineon IFNNY.PK Intel INTC JCET 600584.SS Micron Technology MU On Semiconductor ON Panasonic PC MagnaChip Semiconductor MX MaxLinear MXL MediaTek 2454.TW NVIDIA NVDA Qualcomm QCOM Samsung Electronics 005930.KS Silicon Laboratories SLAB SkyWater Technology SKYT Skyworks SMIC SMI STMicroelectronics STM Texas Instruments TXN TSMC TSM UMCUMC Western Digital WDC



Chip Equipment & Related Stocks:

Weekly Growth and Forward P/E Ratios by Company

| Weekly Gains | | | | | | | | |
|-------------------|-----------------|-------------|------------------------|-----------------|-------------|--|--|--|
| Equipment Stocks | Price Change | Forward P/E | Equipment Stocks | Price Change | Forward P/E | | | |
| Wafer Fab: | | | Test: | | | | | |
| Applied Materials | 4.2% | 12 | Advantest | 4.1% | _ | | | |
| ASM International | 10.4% | 21 | Teradyne | 0.4% | 16 | | | |
| ASML | 7.5% | 25 | FormFactor | -9.9% | 19 | | | |
| KLA | 8.3% | 15 | | | | | | |
| Lam Research | 7.9% | 12 | Assembly: | | | | | |
| Onto Innovation | 5.2% | _ | BESI | -0.8% | _ | | | |
| Nikon | -4.2% | _ | Kulicke & Soffa | -1.6% | 8 | | | |
| TEL | 1.7% | _ | ASM Pacific Technology | -2.0% | | | | |
| Veeco Instruments | 5.1% | 11 | | | | | | |

Above Avg Top 4-6 Top 1-3

TechInsights' Semiconductor Equipment Stock Index was again led up by ASM
International who reported record high orders in Q2, followed by KLA, Lam
Research, and ASML.

WFE +5.1% Test -1.8% Assembly -1.5%

Applied Materials AMAT Advantest ATEYY
ASM International ASMIY
ASM Lithography ASML ASM Pacific 0522.HK
BE Semiconductor BESIY.PK
FormFactor FORM KLA KLAC
Kulicke & Soffa KLIC Lam Research LRCX
Onto Innovation ONTO Nikon 7731 Teradyne
TER Tokyo Electron Limited 8035 Veeco



Electronic Materials Stocks:

Weekly Growth and Forward P/E Ratios by Company

| Weekly Gains | | | | | 7/29/2022 |
|--------------------------------------|-----------------|-------------|--------------------------------------|-----------------|-------------|
| EDA & Electronic Materials Stocks | Price Change | Forward P/E | EDA & Electronic Materials Stocks | Price Change | Forward P/E |
| EDA | | | DNP | -0.6% | _ |
| Cadence | 11.0% | 38 | DuPont de Nemours | 6.9% | 5 |
| Synopsys | 8.7% | 35 | JSR | -0.8% | _ |
| Ansys | 7.2% | 30 | Shin-Etsu | 1.9% | _ |
| Electronic Materials | | | SOITEC | 2.6% | _ |
| BASF | 2.0% | 2 | Tokyo Ohka | -2.3% | _ |
| Entegris | 7.5% | 21 | | | |

Above Avg Top 4-6 Top 1-3

TechInsights' EDA Stock Index was led up by Cadence and Synopsys.

TechInsights' Electronic Materials Stock Index was led up by Entegris.

Ansys, Inc. ANSS BASF BASFY
Entegris ENTG Cadence CDNS DNP 7912
DuPont DD JSR 4185 Shin-Etsu 4063
SOITECSOI.PA Synopsys SNPS Tokyo
Ohka 4186



| 28-Jan-22 | 87.1 | 84.5 | 92.4 | 79.7 | -3.4% | -6.6% | -1.5% | -1.7% | 11 | 5.0% | -45 | -21.8% | 26.8% | 93.0 | 0.8% |
|-------------|--|------|------|------|-------|--------|-------|-------|----|-------|-----|--------|-------|------|-------|
| 04-Feb-22 | 90.2 | 87.3 | 92.3 | 81.5 | 3.5% | 3.3% | -0.1% | 2.3% | 41 | 17.5% | -13 | -4.3% | 21.8% | 94.4 | 1.6% |
| 11-Feb-22 | 89.6 | 86.1 | 93.2 | 78.7 | -0.7% | -1.4% | 1.0% | -3.4% | 20 | 10.6% | -33 | -8.9% | 19.5% | 92.7 | -1.8% |
| 18-Feb-22 | 90.1 | 86.8 | 93.0 | 75.0 | 0.6% | 0.8% | -0.2% | -4.7% | 28 | 12.2% | -26 | -7.0% | 19.2% | 91.2 | -1.6% |
| 25-Feb-22 | 90.1 | 87.5 | 91.9 | 82.5 | 0.0% | 0.8% | -1.3% | 9.9% | 30 | 14.7% | -25 | -9.5% | 24.2% | 92.0 | 0.8% |
| 04-Mar-22 | 85.3 | 81.4 | 86.8 | 81.5 | -5.3% | -6.9% | -5.5% | -1.2% | 7 | 6.4% | -48 | -18.6% | 25.0% | 90.8 | -1.3% |
| 11-Mar-22 | 82.1 | 79.7 | 87.1 | 76.9 | -3.7% | -2.2% | 0.3% | -5.7% | 9 | 9.7% | -45 | -11.1% | 20.8% | 88.2 | -2.9% |
| 18-Mar-22 | 87.9 | 90.3 | 92.7 | 83.7 | 7.1% | 13.3% | 6.5% | 8.8% | 53 | 31.3% | -2 | -5.9% | 37.2% | 93.6 | 6.2% |
| 25-Mar-22 | 89.1 | 91.8 | 94.0 | 82.9 | 1.3% | 1.7% | 1.3% | -0.9% | 36 | 9.2% | -16 | -5.5% | 14.7% | 95.3 | 1.8% |
| 01-Apr-22 | 85.4 | 87.8 | 91.5 | 86.1 | -4.2% | -4.3% | -2.6% | 3.9% | 5 | 5.0% | -50 | -23.1% | 28.1% | 95.4 | 0.1% |
| 08-Apr-22 | 80.1 | 81.9 | 87.1 | 82.3 | -6.2% | -6.8% | -4.8% | -4.4% | 2 | 5.5% | -53 | -17.6% | 23.1% | 94.2 | -1.3% |
| 15-Apr-22 | 78.1 | 79.2 | 86.4 | 76.9 | -2.5% | -3.3% | -0.9% | -6.6% | 6 | 4.2% | -49 | -10.9% | 15.1% | 92.2 | -2.1% |
| 22-Apr-22 | 77.8 | 80.5 | 87.4 | 75.2 | -0.3% | 1.6% | 1.3% | -2.2% | 30 | 9.3% | -25 | -18.8% | 28.1% | 89.6 | -2.8% |
| 29-Apr-22 | 77.8 | 78.2 | 88.2 | 75.7 | 0.0% | -2.9% | 0.9% | 0.7% | 22 | 21.1% | -32 | -14.9% | 36.0% | 86.7 | -3.3% |
| 06-May-22 | 78.6 | 78.3 | 87.3 | 72.6 | 0.9% | 0.1% | -1.0% | -4.1% | 30 | 12.0% | -25 | -11.7% | 23.7% | 86.5 | -0.2% |
| 13-May-22 | 79.0 | 78.1 | 87.5 | 71.4 | 0.5% | -0.1% | 0.2% | -1.6% | 28 | 8.2% | -25 | -10.0% | 18.2% | 84.4 | -2.4% |
| 20-May-22 | 78.6 | 77.3 | 88.3 | 74.5 | -0.5% | -1.1% | 1.0% | 4.3% | 22 | 17.9% | -30 | -7.7% | 25.6% | 81.9 | -3.0% |
| 27-May-22 | 82.3 | 81.9 | 90.9 | 78.7 | 4.8% | 6.0% | 2.9% | 5.6% | 48 | 30.3% | -7 | -7.8% | 38.1% | 87.2 | 6.6% |
| 03-Jun-22 | 82.1 | 82.0 | 92.6 | 78.9 | -0.3% | 0.1% | 1.9% | 0.3% | 29 | 7.7% | -26 | -4.6% | 12.3% | 86.2 | -1.2% |
| 10-Jun-22 | 77.8 | 77.3 | 90.3 | 73.8 | -5.2% | -5.7% | -2.5% | -6.5% | 6 | 9.7% | -49 | -11.9% | 21.6% | 81.8 | -5.1% |
| 17-Jun-22 | 72.0 | 69.1 | 82.3 | 71.2 | -7.5% | -10.6% | -8.9% | -3.6% | 2 | 4.0% | -53 | -17.3% | 21.3% | 77.1 | -5.8% |
| 24-Jun-22 | 72.5 | 72.1 | 82.0 | 77.8 | 0.8% | 4.3% | -0.3% | 9.3% | 41 | 12.8% | -14 | -19.4% | 32.2% | 82.1 | 6.4% |
| 01-Jul-22 | 67.2 | 64.9 | 79.3 | 73.5 | -7.3% | -10.1% | -3.3% | -5.6% | 3 | 6.1% | -52 | -20.1% | 26.2% | 80.3 | -2.2% |
| 08-Jul-22 | 70.7 | 66.6 | 80.5 | 77.5 | 5.2% | 2.7% | 1.5% | 5.5% | 47 | 20.5% | -7 | -4.8% | 25.3% | 81.8 | 1.9% |
| 15-Jul-22 | 71.7 | 68.5 | 80.3 | 75.8 | 1.4% | 2.8% | -0.2% | -2.2% | 32 | 10.1% | -21 | -9.1% | 19.2% | 81.1 | -0.9% |
| 22-Jul-22 | 74.9 | 74.7 | 84.9 | 81.5 | 4.4% | 9.1% | 5.7% | 7.5% | 52 | 66.7% | -3 | -8.3% | 75.0% | 83.1 | 2.5% |
| 29-Jul-22 | 76.6 | 77.2 | 86.7 | 88.8 | 2.4% | 3.3% | 2.2% | 9.0% | 39 | 12.4% | -16 | -9.9% | 22.3% | 86.7 | 4.3% |
| Copyright © | Copyright © 2022 TechInsights. All rights reserved. Distribution rights contained in T&Cs. | | | | | | | | | | | | | | |

Weekly Growth

Materials

Stocks

1.7%

0.7%

-0.6%

-0.1%

-5.6%

EDA

Stocks

3.8%

-0.2%

-10.3%

-2.5%

-7.3%

Equipment

Stocks

4.2%

2.3%

-3.7%

5.9%

-11.4%

TechInsights' Indices of Chip Industry Stocks

Materials

Stocks

99.3

100.0

99.4

99.3

93.8

EDA

Stocks

100.2

100.0

89.7

87.4

81.0

Semi

Stocks

4.1%

1.5%

-3.4%

2.0%

-8.5%

Equipment

Stocks

97.7

100.0

96.3

102.0

90.4

The Prior Week's

Close

24-Dec-21

31-Dec-21

07-Jan-22

14-Jan-22

21-Jan-22

Semi

Stocks

98.6

100.0

96.6

98.5

90.1

Companies Up

50

44

10

36

3

Growth

Max

13.8%

8.1%

7.4%

23.7%

5.1%

Companies Down

-6

-11

-45

-20

-53

Min Growth

-2.8%

-2.7%

-17.5%

-4.9%

-20.3%

Range of Growth

16.6%

10.8%

24.9%

28.6%

25.4%

500

S&P

99.2

100.0

98.1

97.8

92.3

S&P 500 Growth

2.3%

0.9%

-1.9%

-0.3%

-5.7%

Links to **Conference Call** Transcripts

July 29th

STMicroelectronics N.V. (STM) CEO Jean-Marc Chery on Q2 2022 Results - Earnings Call Transcript

ASE Technology Holding Co., Ltd. (ASX) Q2 2022 Results - Earnings Call Transcript

Cohu, Inc. (COHU) CEO Luis Müller on Q2 2022 Results - Earnings Call Transcript

KLA Corporation (KLAC) CEO Rick Wallace on Q4 2022 Results - Earnings Call Transcript

MKS Instruments, Inc. (MKSI) CEO John Lee on Q2 2022 Results - Earnings Call Transcript

Samsung Electronics Co., Ltd. (SSNLF) Q2 2022 Results - Earnings Call Transcript

FormFactor, Inc. (FORM) CEO Michael Slessor on Q2 2022 Results - Earnings Call Transcript

Lam Research Corporation (LRCX) CEO Tim Archer on Q4 2022 Results - Earnings Call Transcript

QUALCOMM Incorporated (QCOM) CEO Cristiano Amon on Q3 2022 Results - Earnings Call Transcript

MaxLinear, Inc. (MXL) CEO Kishore Seendripu on Q2 2022 Results - Earnings Call Transcript

Camtek Ltd (CAMT) CEO Rafi Amit on Q2 2022 Results - Earnings Call Transcript

Teradyne, Inc. (TER) CEO Mark Jagiela on Q2 2022 Results - Earnings Call Transcript

United Microelectronics Corporation (UMC) Management on Q2 2022 Results - Earnings Call Transcript

NXP Semiconductors N.V.'s (NXPI) CEO Kurt Sievers on Q2 2022 Results - Earnings Call Transcript

July 22nd and before

Taiwan Semiconductor Manufacturing Company Limited (TSM) CEO C. C. Wei on Q2 2022 Results - Earnings Call Transcript

Telefonaktiebolaget LM Ericsson (ERIC) CEO Börje Ekholm on Q2 2022 Results - Earnings Call Transcript

Aehr Test Systems (AEHR) CEO Gayn Erickson on Q4 2022 Results - Earnings Call Transcript

ASML Holding NV (ASML) CEO Peter Wennink on Q2 2022 Results - Earnings Call Transcript



Links to **Conference Call** Transcripts

ASMPT Ltd (ASMVF) CEO Robin Ng on Q2 2022 Results - Earnings Call Transcript

Nokia Oyj (NOK) CEO Pekka Lundmark on Q2 2022 Results - Earnings Call Transcript

ASM International NV (ASMIY) CEO Benjamin Loh on Q2 2022 Results - Earnings Call Transcript

BE Semiconductor Industries N.V. (BESIY) CEO Richard Blickman on Q2 2022 Results - Earnings Call Transcript

Micron Technology, Inc. (MU) CEO Sanjay Mehrotra on Q3 2022 Results - Earnings Call Transcript

Honeywell International Inc.'s (HON) Management Presents at Leadership Webcast Series - Innovations in Sustainable Buildings (Transcript)

ASML Holding N.V. (ASML) Management presents at Goldman Sachs Global Semiconductor Virtual Conference (Transcript)

Cisco Systems, Inc.'s (CSCO) Management Presents at Nasdaq Investor Conference (Transcript)

NXP Semiconductors N.V. (NXPI) CEO Kurt Sievers Presents at Jefferies and Nasdaq Conference Presentation (Transcript)

ON Semiconductor Corporation's (ON) Management Presents at BofA Securities 2022 Global Technology Conference (Transcript)

Qualcomm, Inc. (QCOM) Presents at Bank of America 2022 Global Technology Conference

Western Digital Corp. (WDC) Presents at BofA Securities 2022 Global Technology Conference (Transcript)

DuPont de Nemours, Inc. (DD) CEO Ed Breen Presents at Deutsche Bank's 13th Annual Global Materials Conference (Transcript)

Intel Corporation's (INTC) Management Presents at Bank of America Securities Global Technology Brokers Conference (Transcript)

HP Inc's (HPQ) CEO Enrique Lores on Cowen 50th Annual Technology, Media & Telecom Conference (Transcript)

International Business Machines Corporation's (IBM) CEO Arvind Krishna Presents at Bernstein 38th Annual Strategic Decisions Conference (Transcript)

American Superconductor Corporation (AMSC) CEO Daniel McGahn on Q4 2021 Results - Earnings Call Transcript

<u>Texas Instruments Incorporated's (TXN) CEO Rich Templeton Presents at Bernstein 38th Annual Strategic Decisions Conference</u> (Transcript)

HP Inc.'s (HPQ) CEO Enrique Lores at Bernstein's 38th Annual Strategic Decisions Conference (Transcript)



Links to **Conference Call** Transcripts

QUALCOMM Incorporated's (QCOM) CEO Cristiano Amon Presents at Bernstein 38th Annual Strategic Decisions Brokers Conference (Transcript)

Lam Research Corporation (LRCX) CEO Tim Archer Presents at Bernstein 38th Annual Strategic Decisions Conference (Transcript)

Broadcom Inc. (AVGO) CEO Hock Tan on Q2 2022 Results and VMware Acquisition (Transcript)

HP Inc. (HPQ) CEO Enrique Lores on Q2 2022 Results - Earnings Call Transcript

NVIDIA Corporation (NVDA) CEO Jensen Huang On Q1 2023 Results - Earnings Call Transcript

Applied Materials, Inc. (AMAT) CEO Gary Dickerson on Q2 2022 Results - Earnings Call Transcript

Synopsys, Inc. (SNPS) CEO Aart de Geus on Q2 2022 Results - Earnings Call Transcript

Analog Devices, Inc. (ADI) CEO Vincent Roche on Q2 2022 Results - Earnings Call Transcript

Camtek Ltd. (CAMT) CEO Rafi Amit on Q1 2022 Results - Earnings Call Transcript

GlobalFoundries Inc.'s (GFS) CEO Thomas Caulfield on Q1 2022 Results - Earnings Call Transcript

Microchip Technology Incorporated (MCHP) CEO Ganesh Moorthy on Q4 2022 Results - Earnings Call Transcript

<u>Veeco Instruments Inc. (VECO) CEO Bill Miller on Q1 2022 Results - Earnings Call Transcript</u>

Kulicke and Soffa Industries' (KLIC) CEO Fusen Chen on Q2 2022 Results - Earnings Call Transcript

Axcelis Technologies, Inc. (ACLS) CEO Mary Puma on Q1 2022 Results - Earnings Call Transcript

Advanced Energy Industries, Inc. (AEIS) CEO Stephen Kelley on Q1 2022 Results - Earnings Call Transcript

Qorvo, Inc. (QRVO) CEO Bob Bruggeworth on Q4 2022 Results - Earnings Call Transcript

Magnachip Semiconductor Corporation (MX) CEO YJ Kim on Q1 2022 Results - Earnings Call Transcript

SkyWater Technology, Inc. (SKYT) CEO Thomas Sonderman on Q1 2022 Results - Earnings Call Transcript

Lattice Semiconductor Corporation (LSCC) CEO Jim Anderson on Q1 2022 Results - Earnings Call Transcript

Onto Innovation's (ONTO) CEO Michael Plisinski on Q1 2022 Results - Earnings Call Transcript

Advanced Micro Devices, Inc.'s (AMD) CEO Dr. Lisa Su on Q1 2022 Results - Earnings Call Transcript



TechInsights recent uploads

Chip Market Research Services Uploads:

ForecastPro Module:

- TCI Graphics V22.07
- Advanced Packaging V22.07
- Electronics & Macroeconomy V22.07
- Diffusion Rates and Utilization V22.07
- Silicon Demand V22.07
- Long-Term Semi and Eqpt Forecast V22.06
- Packaging Demand V22.06
- CapEx Distribution V22.06
- Semiconductor Forecast V22.06

Equipment Database Module:

- Scanner & Stepper Shipments V22.06
- IC Equipment Forecast:
 - Yearly V22.05
- WFE by Applications V22.05
- WFE Equipment Market Shares:
 - Yearly V22.05
 - Quarterly V22.05

Customer Satisfaction Survey Uploads:

- 2022 CSS Databases
- 2022 Survey Documents

Critical Subsystems Uploads:

- Critical Subsystems Forecasts V22.05
- Device Forecast Summary V22.05
- Manufacturing Equipment Forecasts V22.05
- Substrate Processing Equipment Shipments V22.05
- Substrate Processing Equipment Installed Base V22.05
- Chamber Shipments V22.05
- Supplier Shares V22.03

Test Connectivity Reports:

- Test and Burn-In Socket Report: V21.04
- Probe Card Report: V21.04
- Device Interface Board Report: V20.05

Terms and Conditions, Notices, and Disclaimers, etc.

By accepting this report, opening it, or using it you are agreeing to these terms This report contains valuable data, intellectual property, and trade secrets developed or acquired by TechInsights. You have a limited license to hold these materials but do not become the owner of any material. The materials provided are protected by copyright, trade secret, and trademark law. This presentation has been approved by TechInsights for public release with attribution. The information in the materials may be used by you on a limited basis in your own documents provided that those documents are not-for-sale; TechInsights' name, brand, or trademarks are not used to endorse a product or company for sales purposes; TechInsights is clearly referred to as the source of such information; and you obtain written approval prior to use.

This report is provided on an "AS IS," "WHERE IS", "WHERE AVAILABLE", "WITH ALL FAULTS" basis. TechInsights does not warrant these materials or the information provided therein, either expressly or impliedly, for any particular purpose and TechInsights specifically disclaims any express or implied warranties, including but not limited to, any express or implied warranties of TITLE, ACCURACY, NON-INFRINGEMENT, MERCHANTABILITY or FITNESS FOR ANY PARTICULAR PURPOSE OR USE.

The sources of the information in this report include numerous individual reports, memos and bulletins from various segments of the industry, annual reports, financial reports, interviews, questionnaires, surveys, technical symposia, trade journals, technical journals and individual assessments by knowledgeable company or industry representatives as well as our own analysis and judgment. Some companies are more cooperative about providing information than others and some companies decline to provide or validate the accuracy of any information. Although the information provided is obtained or compiled from sources Techlnsights believes to be reliable given the oftenimes difficult circumstances under which it is collected, Techlnsights cannot and does not warrant or guarantee the accuracy, validity, truthfulness, timeliness, or completeness of any information or data made available to you for any particular purpose. In no event will Techlnsights be liable to you or any third party, whether in contract, tort or under any other legal theory, for any direct, indirect, special, consequential or incidental damages, or any other damages of any kind even if Techlnsights has been advised of the possibility thereof.

We receive letters and e-mails on current topics covered in our services and/or reports that are of interest to our subscribers, as well as comments on our reports. We value that subscriber input and like to use it. By submitting such material to us, unless you tell us specifically not to publish it, or except to the extent that you give us an embargo date before which you instruct us not to publish it, you authorize us to publish and republish it in any form or medium, to edit it for style and length, and to comment upon or criticize it and to publish others' comments or criticisms concerning it, as the case may be.

This report may contain information concerning stocks that is obtained from the opinions of industry analysts. Quoted past results are not necessarily indicative of future performance. None of the information should be seen as a recommendation to buy or sell any securities. We are not stock analysts or investment advisors. You should contact a registered investment advisor as to the nature, potential, value or suitability of any particular investment action. No information provided is investment advice and any such information is just an opinion and is not tailored to the investment needs of provided is investments. Certain statements in this report, other than statements of historical fact, and other written or oral statements made by Techlnsights may be forward-looking. In some cases, you can identify forward-looking statements by terminology such as "may", "will", "should", "expects", "intends", "plans", "anticipates", "believes", "thinks", "estimates", "seeks", "protential", and similar expressions. Although Techlnsights believes that these statements are based on reasonable assumptions, they are subject to numerous factors, risks and uncertainties that could cause actual results and outcomes to be materially different from those stated or projected. Those factors, among others, could cause actual results and outcomes to differ materially from the results and outcomes stated or projected in, or implied by, the forward-looking statements. You should understand that forward-looking statements are not guarantees of results or outcomes. New risks and uncertainties arise from time to time, and Techlnsights can not predict those events or how they may affect you, the reader. Techlnsights Inc does not have any intention or obligation to update forward-looking statements after the date of this report.

No part of this report may be used in any legal proceedings nor may any of these materials or the information contained therein be disclosed to any third party, including investors or affiliated firms belonging to investors, outside directors or to your affiliated companies, or reproduced or transmitted to any third party, in any form or by any means – mechanical, electronic, photocopying, duplication, microfilming, videotape, verbally or otherwise – without the prior written permission of TechInsights.

The Chip Insider® and the CSS 10 BEST logo are registered trademarks of TechInsights Inc. All other trademarks, service marks, and logos are the property of their respective owners.

